Near & Far Detector Response Comparison with the MINOS Calibration Detector

IoP Meeting: Particle Physics 2004

Birmingham - 6th/4/2004

Overview:

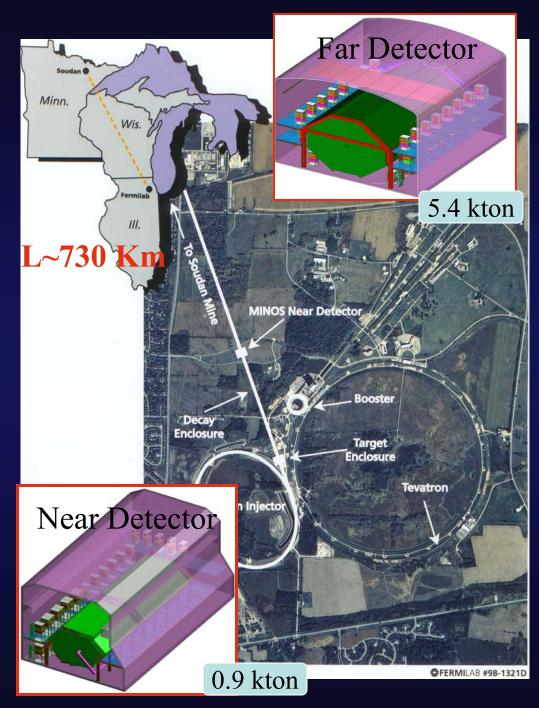


- •The MINOS experiment.
- The Main Aim MINOS.
- Caldet At CERN.
- The Near/Far Comparison.
- Conclusions.

Anatael Cabrera - Oxford University

The MINOS Experiment.

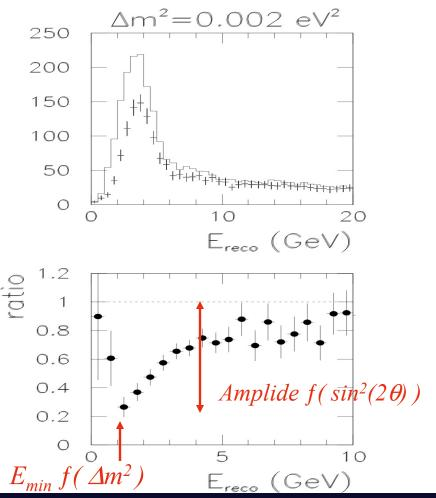
- Neutrino oscillation experiment: $\Delta m_{23}^2 \& \sin^2(2\theta_{23})$
- Neutrinos created @ FNAL:
 - p's of MI on a target.
 - Produce π 's, which decay. $\pi \rightarrow \mu + \nu_{\mu}$
 - Some beam contamination from μ 's and k's dacays.
- The 3rd detector: *calibration detector*.
- Collaboration: US, UK, Greece, France, Rusia & Brazil.



Main Measurement: v_{μ} disapperance.

- Measure spectrum of CC
 ν(μ) at both ND and FD.
- Propagate the un-oscillated
 ND spectrum using MC and then normalise it to the
 correct exposure at the FD.
- Ratio of both spectra shows oscillation signal and reduces systematics.

4 years with nominal # of protons



Are we expecting differences between ND and FD?

Scintillator planes are the same in both detectors.

PMTs:

- FD uses multiplexed M16.
- ND uses M64.

Readout FEE:

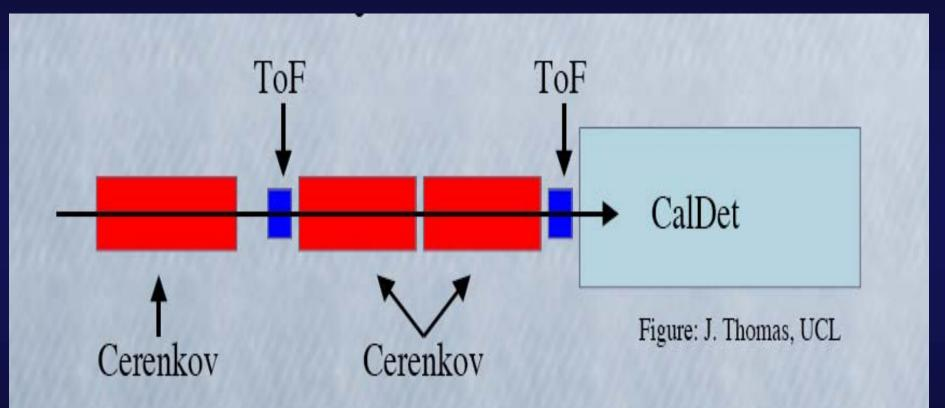
- FD FEE:
 - Time-stamps first hit per PMT only (~1.5ns clock).
 - Shaper circuitry: 500ns shaping time.
 - Charge acceptance varies.
- ND FEE:
 - Time-stamps each hit (~19ns clock).
 - Integrating circuitry.
 - Charge acceptance constant while alive.

4/6/2004

Let's compare them at Caldet...

4/6/2004

Calibration Detector (Caldet) equipped with ND and FD electronics in either side:



CERN Test beams (PS complex) -> samples of e, p, π , μ at energies from 600MeV to 10GeV.

N/F Comparison by Anatael Cabrera

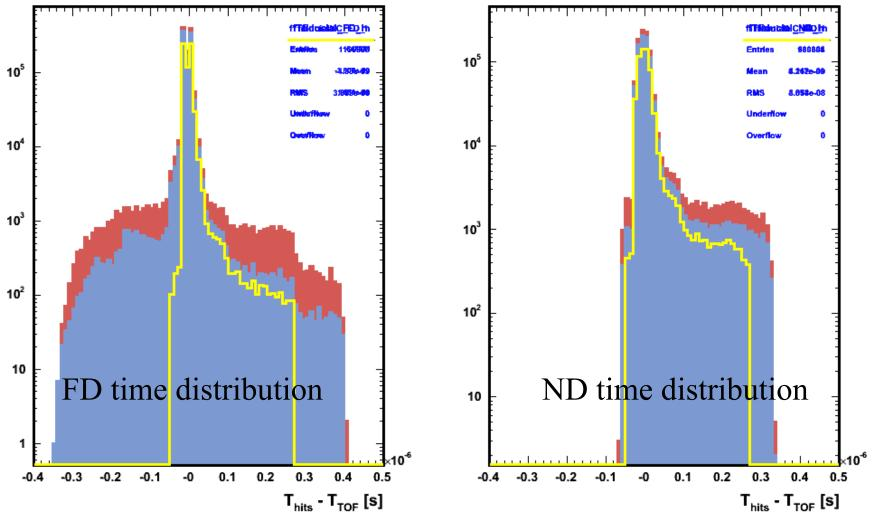
Near & Far Detector comparison at Caldet 2003...

Aims of my analysis:

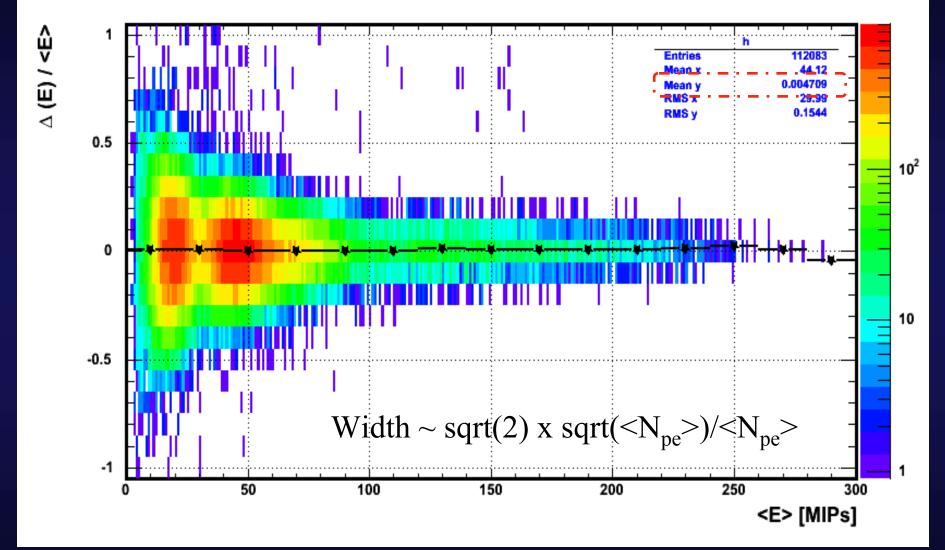
- 1. Learn how to run the two detectors for an optimal relative response.
- Characterise differences in response with known particles expected to be seen in our Far and Near detectors.
- 3. Identify magnitudes usable for event selection which are at the same time robust ND & FD relative to each other.
- 4. Tune our MINOS MC and Detector Simulation.

How to get some electrons at Caldet?

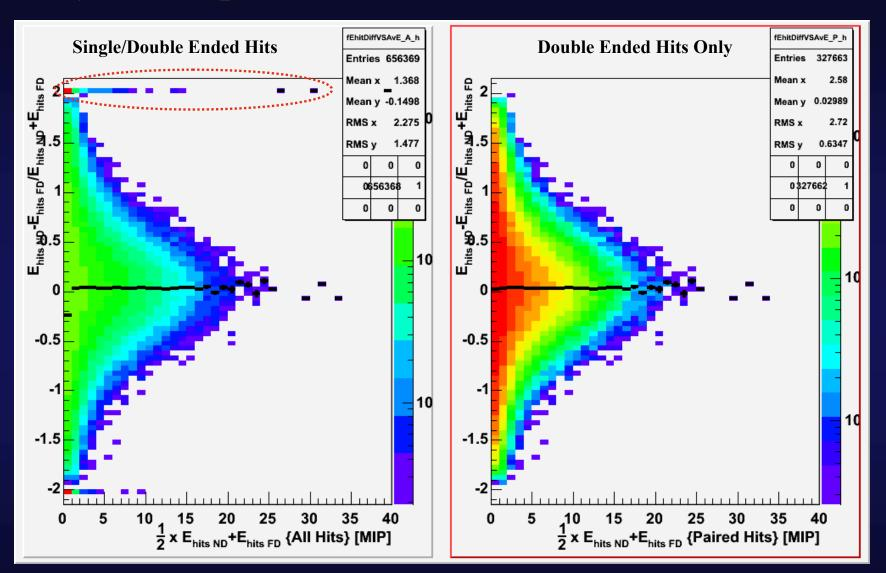
Fiducial cut on time -> compare when both detectors are alive.



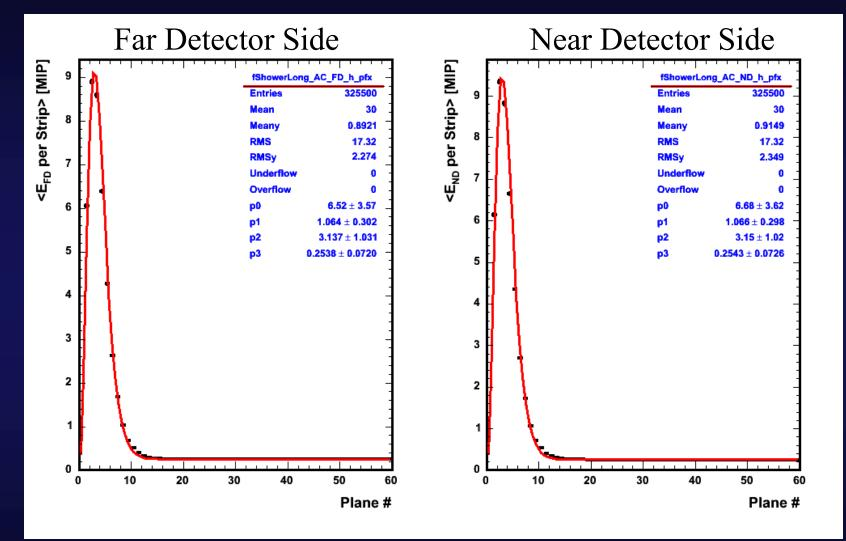
Event-by-event comparison.



Hit-by-hit comparison.



Energy is important but topological differences are too...



Conclusions & Outlook...

- Preliminary results are looking very promising -> no significant difference on response and topology of events (at all energies).
- All variable for event selection explored so far seem very Near/Far robust.

Future:

- Expanding this analysis to muons and pions ongoing already.
- Use analysis to tune the MINOS MC and detector simulation.