Tevatron Commissioning and Interaction with Experiments

Jeff Spalding, FNAL

An experiment's view of the issues and interaction in accelerator commissioning

Talk prepared on short notice

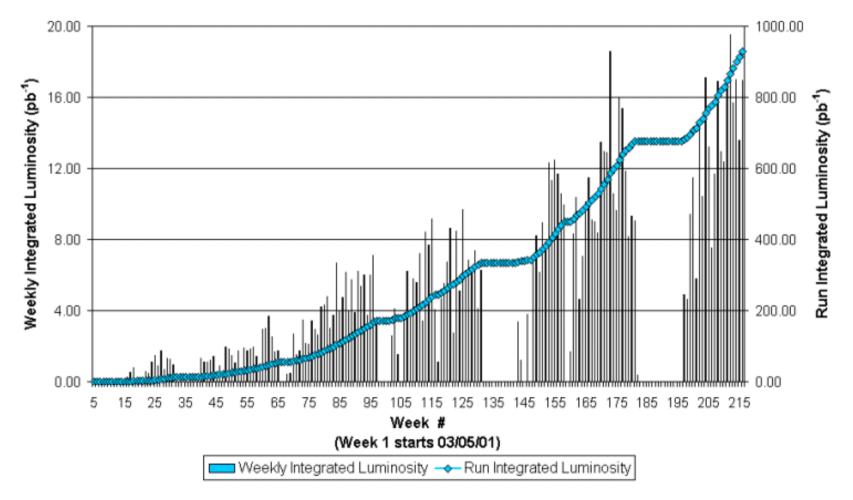
- Quality disclaimer
- Apologies to DO

Outline

- Run II commissioning \rightarrow operations
 - Run II started March 2001 (following a brief engineering run Oct-Nov 2000)
 - Commissioning continues through data-taking
- One experiment's perspective (CDF)
 - What we expected and prepared for
 - What we were surprised by and reacted to
 - \rightarrow Lessons, both known and learned

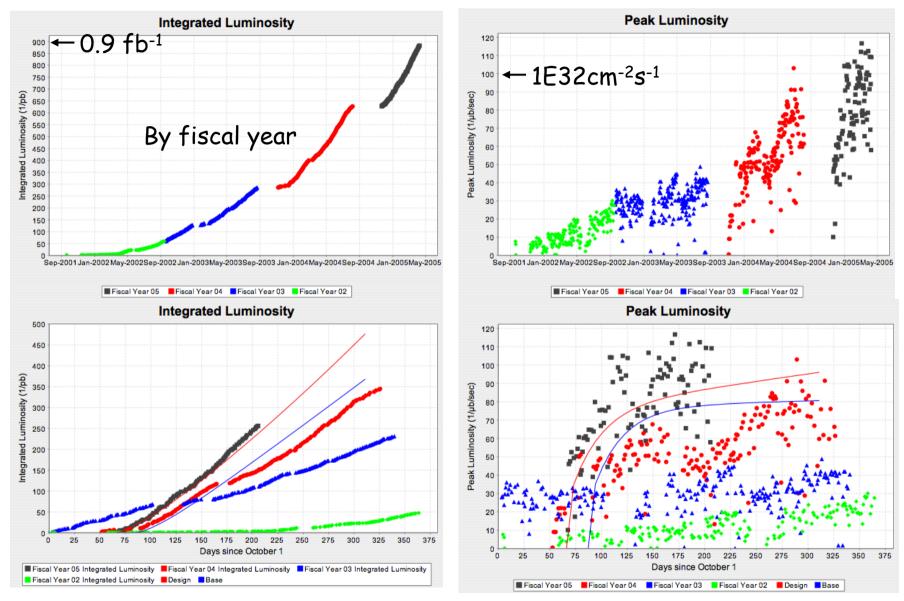
Run II

Collider Run II Integrated Luminosity

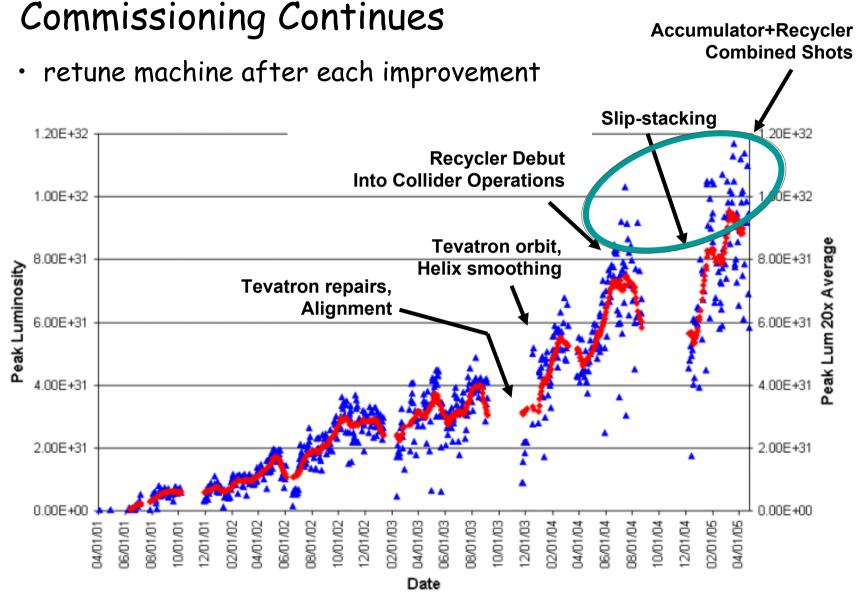


Spalding – TEV4LHC – April05

Average Luminosity Reported by CDF&DO



Spalding - TEV4LHC - April05



• plus improved tune and orbit control, orbits, instrumentation etc

What CDF expected and prepared for

- Procedures for store fill and scrape, and store end inherited from Run I – e.g. detector voltages at standby
- Similarly, hardware and procedures for minimizing radiation dose to silicon detector - <u>intended to lengthen</u> <u>life of detector (not to protect from a single accident)</u>
 - Protocol between CDF and MCR (accelerator control room) for ~slow dose rate
 - Hardware pulls abort (and holds it 'till manual release) for [relatively] fast dose rate
 - System continues to serve well
- Measure losses from p and pbar bunches
 - Protocol to call MCR and put detector in standby

... Learned

- Monitoring just the losses at the experiment is not enough
 - monitor state of potentially
 - dangerous systems in the accelerator - RF system, electron lens... <u>(see later)</u>
 - monitor the accelerator as if it were a detector system via TEVMON program (as DAQMON, SVXMON etc)
 - Alert expt crew to take action (call MCR, go to standby...)

STATUS OF BEAM CONDITIONS

(Generated by TevMon every 10 seconds)

Latest Update: 26-Apr-2005 10:29:44

SILICON DANGER OK

SCRAPING DONE

NAME OF VARIABLE	STATUS	T(1 min)	T(3 min)	T(6 min)
MEAN LOSTP (Hz)	OK	298	299	298
RMS LOSTP (%)	OK	5.6	7.7	7.8
MEAN LOSTPB (Hz)	OK	125	130	128
RMS LOSTPB (%)	OK	10.5	16.1	14.4
MEAN L1COLI (mA)	OK	8.04	8.04	8.04
RMS L1COLI (%)	OK	0.3	0.26	0.27
MEAN B0PAGC (Hz)	OK	336	357	356
RMS B0PAGC (%)	OK	7.2	8.7	8.5
MEAN BOAAGC (Hz)	OK	296	309	308
RMS BOAAGC (%)	OK	12.7	13.3	13.3
MEAN AGIGI2 (E9)	OK	0.29	0.38	0.37
MEAN RFSUM (MV/T)	ок	1.15	1.15	1.15
RMS RFSUM (%)	OK	0.03	0.03	0.03
MEAN RFSUMA (MV/T)	ок	1.15	1.15	1.15
RMS RFSUMA (%)	OK	0.04	0.03	0.03
MEAN B0ILUM (10e30 cm-2s-1)	ок	38.41	38.34	38.43
RMS BOILUM (%)	ОК	0.37	0.57	0.59

TevMon Home Page

Learned by analyzing each serious machine accident

Spalding – TEV4LHC – April05

4/26/2005 10:30 AM

What CDF was surprised by and reacted to

- Very Serious (CDF)
 - Fast beam loss (risk was known but reinforced by experience)
 - Damage to silicon from low doses (100's of rads) at high rate (100 nsec) [particular failure mode not reproduced in tests]
 - (note: CDF shields D0 from proton halo)
- Serious (CDF and DO)
 - Damage to various electronics in collision hall due to SEB (single event burnout) or similar single events ← abnormally high losses
- Annoying (CDF)
 - Example: Beam induced background in missing E_{T} trigger \leftarrow halo scraping upstream of CDF

Fast beam loss

Can cause serious damage to the detector or the accelerator

- Run II example: fast beam loss incident initiated by misbehavior of roman pot → losses → fast trip of correctors → beam mis-steer
- Each proton/pbar bunch is a bullet in Russian roulette
- Hide behind collimators as much as possible

Assertions:

- Every serious beam incident should be fully diagnosed, and the implication digested by the experiment. Any corrective action will likely involve work on the accelerator - need a good relationship!
- The experiment is responsible for its own safety and should be familiar with the collimations system, the abort system ...

FY04 Lessons From an FNAL AD slide

- **TEV** Abort
 - Because of the Experiments' silicon detectors, we cannot tolerate "messy" aborts
 - A single messy abort triggers a TEV study to determine cause and fix
 - A procedure to verify that the abort system is working properly.
 - Examine the possibility of a hardware system that can detect if the abort system is functioning

TEV Beam Power •

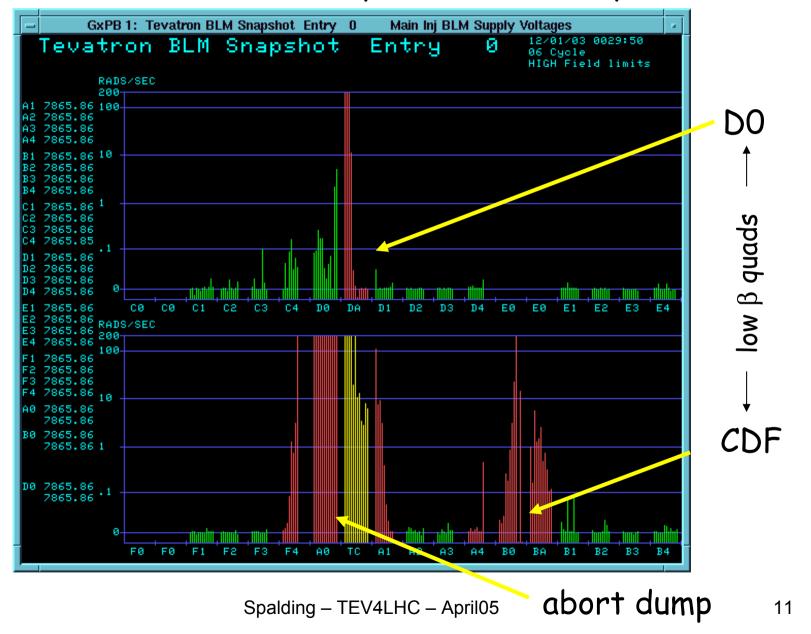
- Review of the policy for masking aborts
- Upgrade the Tev BLM System so that the BLM system is the primary trigger for the abort system (late summer 2004?)
- - TEV Abort Task force
 - Paul Czarapata as leader
 - Members of Beams division (TEV, EE support, Instrumentation, controls)
 - Members of CDF and DO





New project to upgrade BLM readout and abort logic Spalding - TEV4LHC - April05

Beam Loss Monitor snapshot for a messy abort

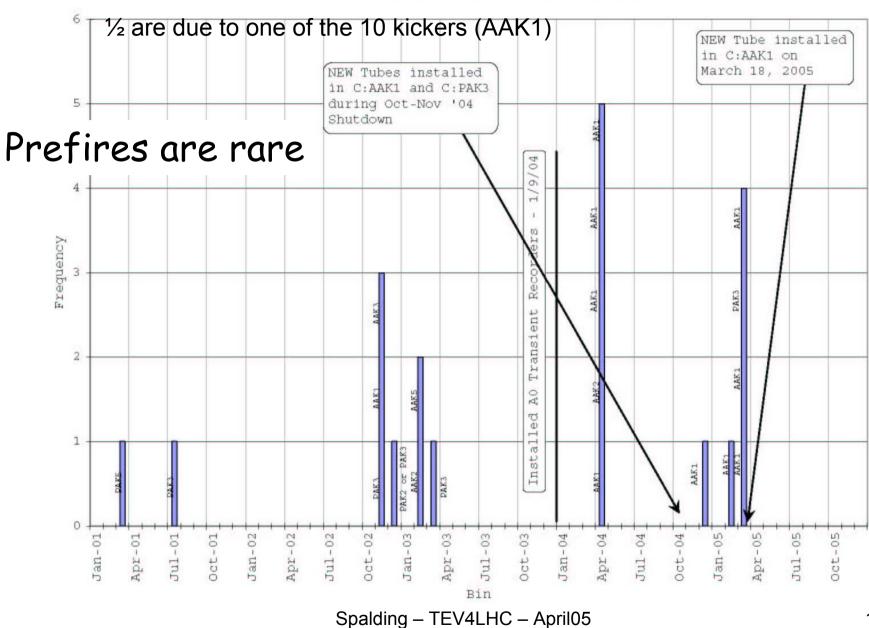


Abort Kickers

- Kickers are very fast \rightarrow Danger of fast beam loss:
 - Kicker prefire
 - Beam in the abort gap

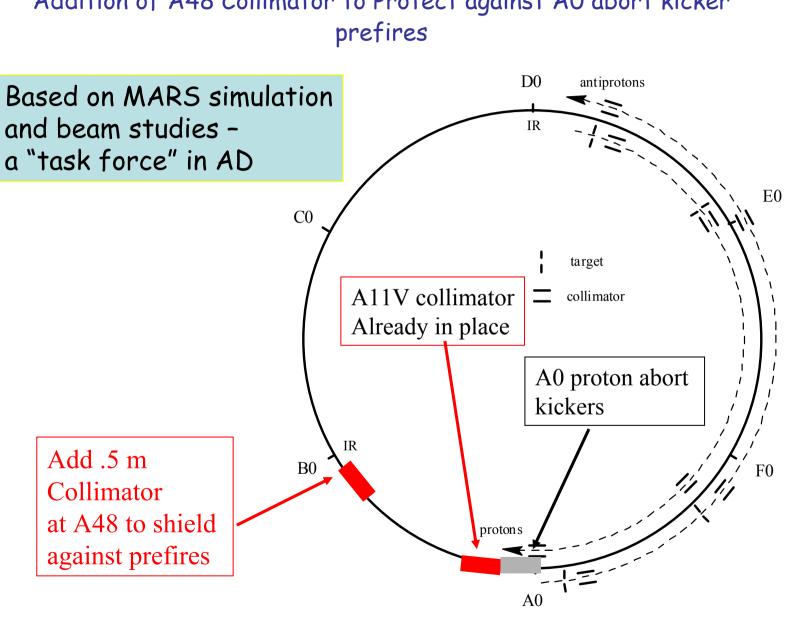


- Kicker Prefire
 - ~50KV held off by thyratron hair trigger
 - Full rise in 2 msec abort gap
 - First ~200 nsec transported in accelerator
 - When one kicker prefires the others fire ASAP
 - Danger: if particle bunch in kicker string during early part of rise time
 - Reduce prefire rate (kicker conditioning)



Prefires in ALL A0 Abort Kickers

13



Addition of A48 Collimator to Protect against A0 abort kicker

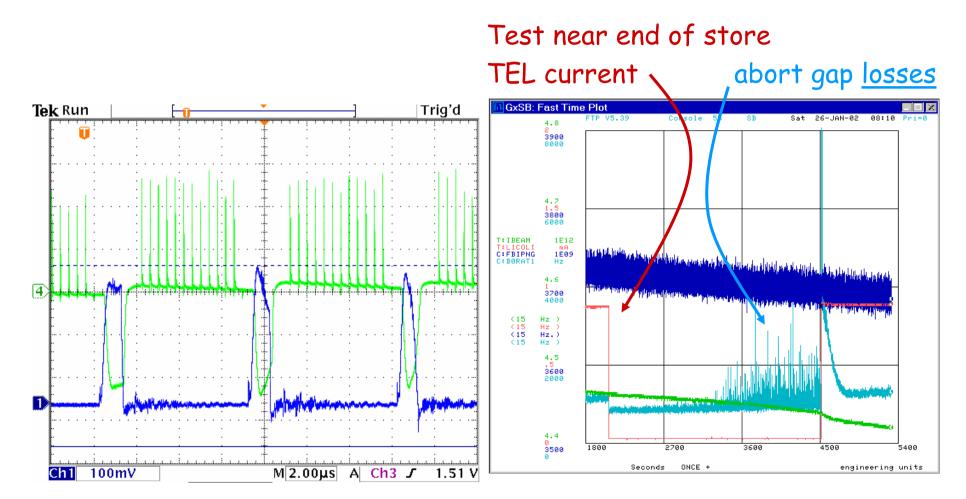
Spalding - TEV4LHC - April05

The Abort Gap

- Kickers fire correctly, but beam in the abort gap
 - Discovered beam in the abort gap when quenched and suffered silicon damage on abort!
- Monitor the gap
 - CDF added monitoring of local losses in abort gap → useful diagnostic for accelerator adopted jointly, in TevMon
 - Accelerator added better instrumentation- adopted jointly
- Failure of specific Accelerator systems can spill beam into the abort gap
 - Early incident: RF problem drove significant beam into abort gap \rightarrow 1% of silicon detector lost (unable to talk to chips)
 - Added beam abort interlock, monitored in TevMon
 - "Tevatron Electron Lens" used to clean the abort gap, monitored in TevMon

Abort Gap Cleaning with TEL

Tevatron has 3x12 bunch trains and 3 abort gaps (2 μ s long)



Spalding – TEV4LHC – April05

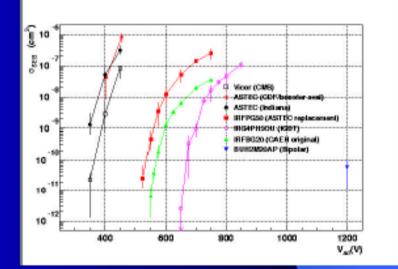
Single Event Failure in Collision Hall Electronics

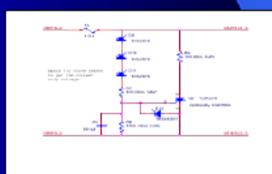
- Both CDF and DO suffer occasional loss of a DAQ crate in the collision hall
 - Crates are far away from the beam
 - Usually occurs during scraping at start of store (worst time)
- There was one catastrophic example for CDF very early in the run
 - CDF beampipe misaligned during access work and proton halo scraped at exit from CDF (unseen by silicon rad monitoring)
 - Lost ~12 crate power supplies over about an hour
- Added shielding around low- β quads (hard)
 - (second goal: to reduce current in muon chambers)
 - DO already had extensive shielding around the quads
- Reduced bias voltage in VME power supplies (easy)

Commissioning Problems I



- Single-Event-Burnout (SEB) due to proton losses from Tevatron
 - VME power supplies fail
 - SEB cross-section is a strong function of transistor bias
 - Problem solved by small reduction in bias voltage
 - No detrimental impact on PS performance
 - L00 CAEN power supplies HV regulating transistors fail for same reason
 - Necessarily 500V across transistor, so can't use same trick as for VME
 - BJT replace MOSFET
 - Crowbars installed





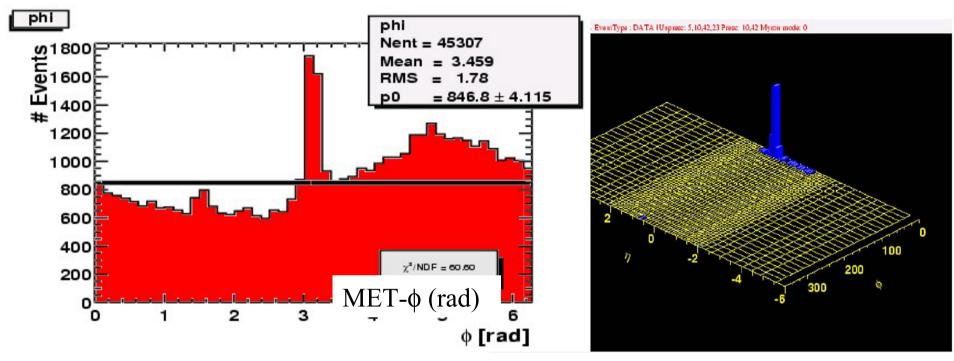
C.S. Hill - CMS, CERN 2003

Annoying Backgrounds

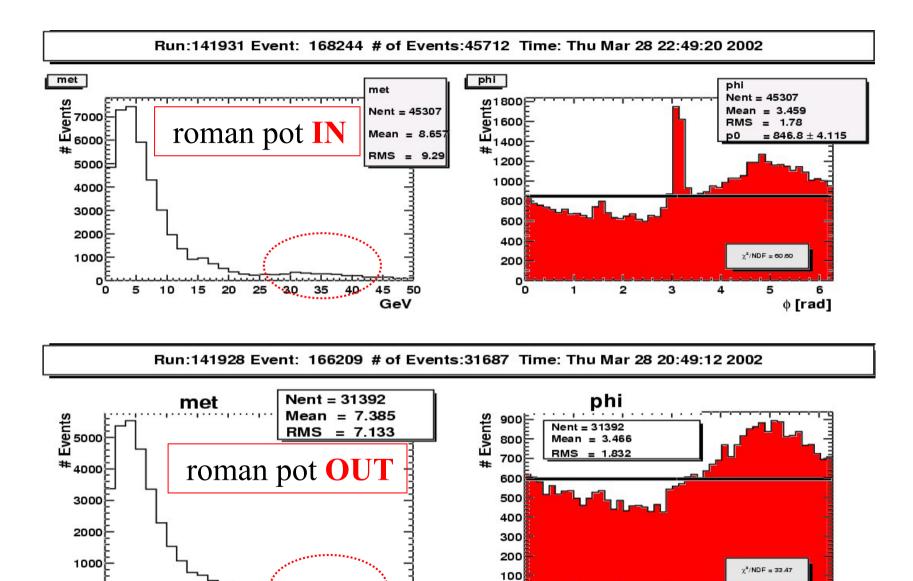
- An example: contamination of MET triggers due to halo scraping...
 - Spurious peak in MET (at horizonatal position) size depends on beam conditions, roman pots and collimators
 - Easily filtered out offline
 - Became sensitive to what might affect it

MET Trigger Background Generated by Beam Halo

•CDF observed a large peak in the MET-φ distribution at beginning of Run 2 (in accelerator plane, inner radius)



- Energy deposited mostly only in a row of calorimeter towers parallel to the beam axis (EM or HAD sections), no/little track activity
- Determined to be muons from beam halo hitting CDF roman pots (or mispositioned collimator)



45 50

GeV

D

smaller tail

30 35

з

∳ [rad]

Lessons Learned

CDF

- Experiment must worry about its own safety and work closely with Accelerator Division to ensure it
- Enjoyed good communications with AD Operations Manger and Tevatron experts - this is important
- Joint CDF+AD instrumentation for monitoring
- Determine the cause of every serious beam incident and take corrective action (the bullet may not miss you next time)
- Corrective actions may require significant work from the Accelerator Division

LHC

- CMS and ATLAS will not have the particular failure mode of CDF silicon - but all loss issues will be more severe, in particular...
- Kicker prefires could cause significant damage in LHC the collimator system will be important for the experiments

