



Authentication & Authorization

Assaf Gottlieb

Material from: Andrea Sciabà Åke Edlund, JRA3 Manager, KTH David Groep, EUGridPMA chair, NIKHEF





www.eu-egee.org



ling Grids for E-sciencE

- Basic security concepts
- Certificates & Proxies Authentication
- Virtual Organisations Authorization



Overview



- Authentication
 - Verify the identity of the peer
- Authorization
 - Map an entity to some set of privileges
- Confidentiality
 - Encrypt the message so that only the recipient can understand it
- Integrity
 - Ensure that the message has not be altered in the transmission
- Non-repudiation
 - Impossibility of denying the authenticity of a digital signature
- Accounting
 - What did you do, when did you do it and where did you do it from?

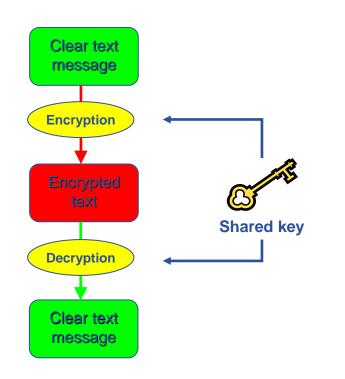


• Symmetric encryption: same key ("secret") used for encryption and decryption

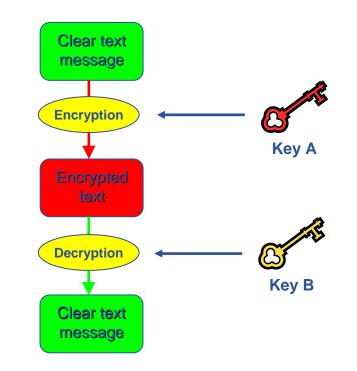
eGee

- Kerberos, DES / 3DES, IDEA

Enabling Grids for E-sciencE



- Asymmetric encryption: different keys used for encryption and decryption
 - RSA, DSA





Using Asymmetric Keys

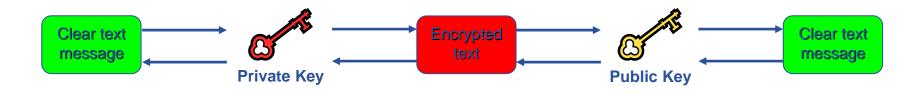
- Sending a message
 - Encrypt message using Receiver's public key
 - Send encrypted message
 - Receiver decrypts message using own private key

Only someone with Receiver's private key can decrypt message

Authenticating

- Encrypt message with Sender's private key
- Send encrypted message
- Message is readable by ANYONE with Sender's public key
- Receiver decrypts message with Sender's public key

Receiver can be confident that only someone with Sender's private key could have sent the message





Digital Certificates

- Digital signatures
 - A hash derived from the message and encrypted with the signer's private key
 - Signature checked decrypting with the signer's public key
- A's digital signature is safe if:
 - 1. A's private key is not compromised
 - 2. B knows A's public key
- How can B be sure that A's public key is really A's public key and not someone else's?
 - A *third party* guarantees the correspondence between public key and owner's identity, by signing a document which contains the owner's identity and his public key (**Digital Certificate**)
 - Both A and B must trust this third party
- Two models:
 - X.509: hierarchical organization;
 - PGP: "web of trust".



Certification Authorities

- Issue certificates for users, programs and machines
- Check the identity and the personal data of the requestor
 - Registration Authorities (RAs) do the actual validation
- Manage Certificate Revocation Lists (CRLs)
 - They contain all the revoked certificates yet to expire
- CA certificates are self-signed



Public Key Infrastructure

- Provides authentication, integrity, confidentiality, non-repudiation
- Asymmetric encryption



- Digital signatures
 - A hash derived from the message and encrypted with the signer's private key
 - Signature checked decrypting with the signer's public key
- Allows key exchange in an insecure medium using a trust model
 - Keys trusted only if signed by a trusted third party (Certification Authority)
 - A CA certifies that a key belongs to a given principal
- Certificate
 - Public key + information about the principal + CA signature
 - X.509 format most used
- PKI used by SSL, PGP, GSI, WS security, S/MIME, etc.



- An X.509 Certificate contains:
 - owner's public key;
 - identity of the owner;
 - info on the CA;
 - time of validity;
 - digital signature of the CA

Public key

Subject:C=CH, O=CERN, OU=GRID, CN=Name Surname 8968

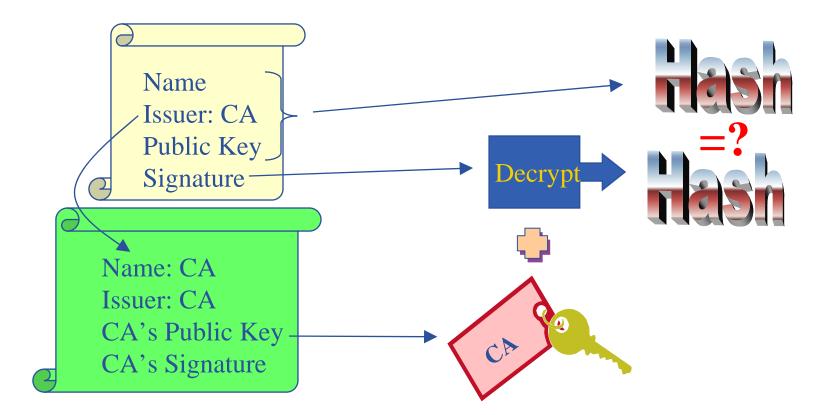
```
Issuer: C=CH, O=CERN,
OU=GRID, CN=CERN CA
```

Expiration date: Dec 26 08:08:14 2006 GMT

CA Digital signature



• The public key from the CA certificate can then be used to verify the certificate.



slide based on presentation given by Carl Kesselman at GGF Summer School 2004



User Responsibilities

- Keep your private key secure.
- Do not loan your certificate to anyone.
- Report to your local/regional contact if your certificate has been compromised.
- Do not launch a delegation service for longer than your current task needs.

If your certificate or delegated service is used by someone other than you, it cannot be proven that it was not you.

IT IS YOUR PASSPORT AND CREDIT CARD



X.509 certificates and authentication

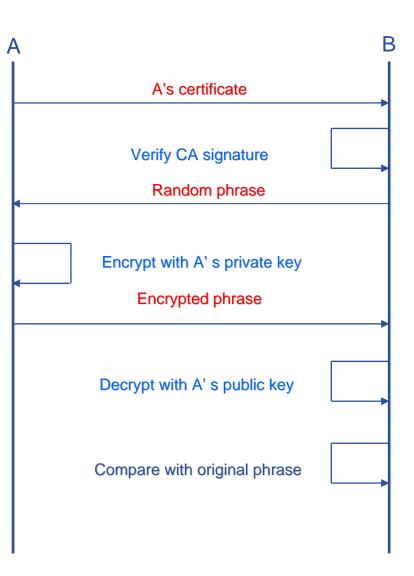
Structure of a X.509 certificate

Public key

Subject:C=CH, O=CERN, OU=GRID, CN=John Smith 8968 Issuer: C=CH, O=CERN, OU=GRID, CN=CERN CA Expiration date: Aug 26 08:08:14 2005 GMT

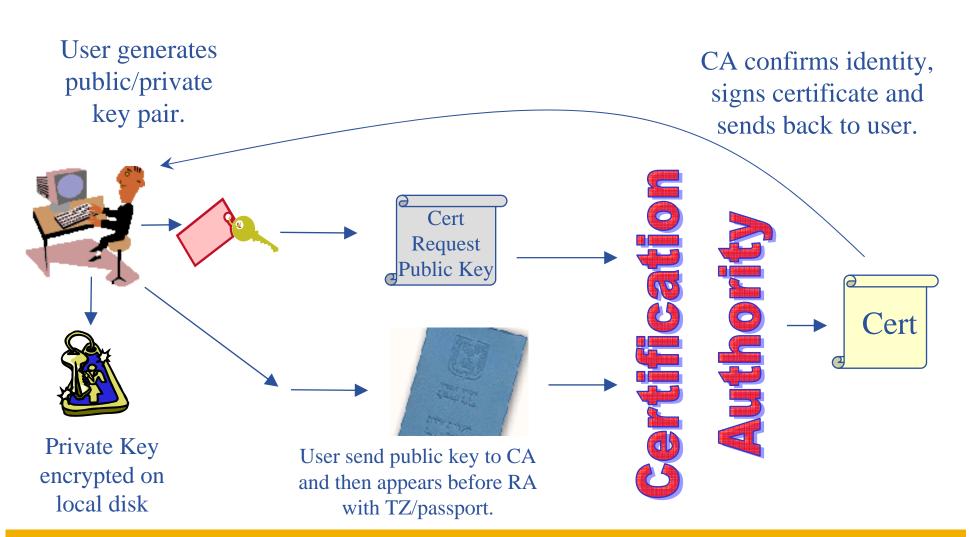
Serial number: 625 (0x271)

CA Digital signature





Certificate Request



egee

Request a certificate

Enabling Grids for E-sciencE

- Requesting a certificate <u>https://certificate.iucc.ac.il/</u>
- Receiving the certificate <u>https://certificate.iucc.ac.il/pub</u>

Please enter your data in the following form.

Certificate Data				
E-Mail	my.email@myserver.com			
Name	Name LastName			
Institution	TAU			
alternative email	my.email@myserver.com			
User Data				
Name (first and Last name)	Name LastName			
Email	my.email@myserver.com			
Department	My Departement			
Telephone	My Telephone			
Level Of Assurance chose the LOA you would like to be authenticated against.	Test			
Role	User			
Registration Authority chose the RA where you will be authenticated.	Tel Aviv University 💌			
PIN [used to verify the certification request, min 10 chars (please write it down for later usage)]	•••••			
Re-type your PIN for confirmation	•••••			
Choose a keysize	1024 💌			

Continue

eGee

LIST of Israeli CA and RAs

Enabling Grids for E-sciencE

- Eddie Aronovich, Certificate Authority Manager <u>eddiea@tau.ac.il</u>, 03-6406915
- Currenlty also performing RA role.

University	Name	e-mail	phone
Hebrew	Ayelet Hashachar Drori	ayeleth@savion.cc.huji.ac.il	02-6584475
Haifa	Herakel Endrawes	herakel@univ.haifa.ac.il	04-8249249
Technion	Anne Weill	anne@tx.technion.ac.il	04-8294997
Weizmann	Pierre Choukroun	pierre@weizmann.ac.il	08-9343038
BGU	Amir Zofnat	zofnat@bgu.ac.il	08-6479449
Open-U	Reuven Aviv	aviv@openu.ac.il	09-7781252
TAU	Avi Raber	avir@tauex.tau.ac.il	03-6409117



- For the Grid to be an effective framework for largely distributed computation, users, user processes and grid services must work in a secure environment.
- The user has to possess a valid X.509 certificate on the submitting machine, consisting of two files: the certificate file and the private key file.
 - "\$HOME/.globus/usercert.pem"
 - "\$HOME/.globus/userkey.pem"

CGCC X.509: extracting user{cert | key} files

Usually X.509 Certificates are downloaded using a browser and managed by the browser itself.

- Anyway it is possible to export your certificate in a file PKCS12 (which will probably have the extension .p12 or .pfx).
- Unfortunately PKCS12 format is not accepted by Globus security infrastructure, but you can easily convert it into the supported standard (PEM). This operation will split your *.p12 file in two files: the certificate (usercert.pm) and the private key (userkey.pm).
- With openssl tool:
- \$ openssl pkcs12 -nocerts -in mycert.p12 -out userkey.pem
- \$ openssl pkcs12 -clcerts -nokeys -in mycert.p12 -out usercert.pem
- \$ chmod 0400 userkey.pem
- \$ chmod 0600 usercert.pem
- Permission must be set as shown not only for security reasons: *voms-proxy-init* and *grid-proxy-init* commands will fail if your private key is not protected as listed above.



Delegation : The act of giving an organisation, person or service the right to act on your behalf.

- A Site delegates responsibility for the users that may access its resources to the managers/management system.
- An organisation delegates its rights to a user.
- A user delegates their authentication to a service to allow programs to run on remote sites.



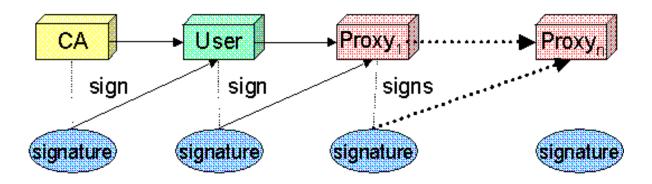
Globus Grid Security Infrastructure (GSI)

Enabling Grids for E-sciencE

- de facto standard for Grid middleware
- Based on PKI
- Implements some important features
 - Single sign-on: no need to give one's password every time
 - Delegation: a service can act on behalf of a person
 - Mutual authentication: both sides must authenticate to the other

• Introduces proxy certificates

Short-lived certificates including their private key and signed with the user's certificate



egee

Enabling Grids for E-sciencE

- Actually the user certificate and private key files are not mandatory on the WMS-UI machine:
 - needed for the creation of the proxy user credentials through grid-proxy-init or voms-proxyinit
 - downloadability of proxy credentials from a trusted site.
- All WMS-UI commands, when started, check for the existence and expiration date of user proxy credentials in the location pointed to by "\$X509_USER_PROXY" or in "/tmp/x509up_u<UID>" (where <UID> is the user identifier in the submitting machine OS) if the X509 environment variable is not set.
- If the proxy certificate does not exist or has expired the WMS-UI returns an error message to the user and exits.
- Notes: Existence of multiple VOs.
- A job gets associated a valid proxy certificate (the submitting user's one) when it is submitted by the WMS-UI to NS. Proxy validity default set to 12 hours unless differently specified.
 - --valid voms-proxy-init
 - --hours grid-proxy-init
 - features of MyProxy package. Registering a valid long-term certificate proxy that will be used by the WMS to perform a periodic credential renewal for the submitted job.



More on proxy certificates and delegation

- Delegation
 - Allowing something else (eg. a file transfer service) to use my credentials
- Proxies can be moved over a network
- Subject identifies the user:
 - User subject: /C=CH/O=CERN/OU=GRID/CN=Andrea Sciaba 8968
 - Proxy subject: /C=CH/O=CERN/OU=GRID/CN=Andrea Sciaba 8968/CN=proxy
- Full proxy
 - A proxy created from a user certificate or another full proxy with <u>normal</u> <u>delegation</u>
- Limited proxy
 - A proxy created from a proxy with <u>limited delegation</u>, or <u>from another</u> <u>limited proxy</u>
- What does that mean? Entities can decide to accept only full proxies. Examples:
 - GridFTP accepts all proxies
 - Globus gatekeeper accepts only full proxies



- User certificate files:
 - Certificate: X509_USER_CERT (default: \$HOME/.globus/usercert.pem)
 - Private key: X509_USER_KEY (default: \$HOME/.globus/userkey.pem)
 - Proxy: X509_USER_PROXY (default: /tmp/x509up_u<id>)
- Host certificate files:
 - Certificate: X509_USER_CERT (default: /etc/grid-

security/hostcert.pem)

– Private key: X509_USER_KEY

(default: /etc/gridsecurity/hostkey.pem)

- Trusted certification authority certificates:
 - X509_CERT_DIR (default: /etc/grid
 - security/certificates)
- Location of the grid-mapfile:
 - GRIDMAP

(default: /etc/grid-security/gridmapfile)



Command line interface: certificate and proxy management

- Get information on a user certificate
 - grid-cert-info[-help] [-file certfile] [OPTION]...
 - -all -subject | -s -issuer | -I -startdate | -sd -enddate | -ed

whole certificate subject string Issuer Start of validity End of validity

- Create a proxy certificate
 - grid-proxy-init/voms-proxy-init
- Destroy a proxy certificate
 - grid-proxy-destroy/voms-proxy-destroy
- Get information on a proxy certificate
 - grid-proxy-info/voms-proxy-info



Long term proxy

- Proxy has limited lifetime (default is 12 h)
 - Bad idea to have longer proxy
- However, a grid task might need to use a proxy for a much longer time
- myproxy server:
 - Consists of a server and a set of client tools that can be used to delegate and retrieve credentials to and from a server.
 - myproxy-init -s <host_name> -d -n
 - -s <host_name> specifies the hostname of the myproxy server
 - myproxy-info
 - Get information about stored long living proxy
 - myproxy-get-delegation
 - Get a new proxy from the MyProxy server
 - myproxy-destroy
- A service running continuously can renew automatically a proxy created from a long term use proxy and use it to interact with the Grid





Consists of a server and a set of client tools that can be used to delegate and retrieve credentials to and from a server.

MyProxy Client commands:

- myproxy-init
- myproxy-info // myproxy-info -s <host name> -d
- myproxy-destroy
- myproxy-get-delegation

```
// myproxy-get-delegation -s <host name> -d
    -t <hours> -o <output file> -a <user proxy>
```

• myproxy-change-pass-phrase

The *myproxy-init* command allows you to create and send a delegated proxy to a MyProxy server for later retrieval; in order to launch it you have to assure you're able to execute the grid-proxy-init or vomsproxy-init command.

```
myproxy-init -s <host name> -t <hours> -d -n
```

The myproxy-init command stores a user proxy in the repository specified by <host name> (the -s option). Default lifetime of proxies retrieved from the repository will be set to <hours> (see -t) and no password authorization is permitted when fetching the proxy from the repository (the -n option). The proxy is stored under the same user-name as is your subject in your certificate (-d).



Virtual Organizations and authorization

- gLite users <u>MUST</u> belong to a Virtual Organization
 - Sets of users belonging to a collaboration
 - Each VO user has the same access privileges to Grid resources
 - List of supported VOs:
 - https://lcg-registrar.cern.ch/virtual_organization.html
- VOs maintain a list of their members
 - The list is downloaded by Grid machines to map user certificate subjects to local "pool" accounts: only mapped users are <u>authorized</u> in gLite

```
...
"/C=CH/O=CERN/OU=GRID/CN=Simone Campana 7461" .dteam
"/C=CH/O=CERN/OU=GRID/CN=Andrea Sciaba 8968" .cms
"/C=CH/O=CERN/OU=GRID/CN=Patricia Mendez Lorenzo-ALICE" .alice
...
```

- Sites decide which VOs to accept
- A list of supported VOs can be found here:
 - https://lcg-registrar.cern.ch/virtual_organization.html



Singing for a VO

Major VOs can be joined through https://lcg-registrar.cern.ch/cgi-bin/register/account.pl

DN:	/C=IL/O=IUCC/OU=TAU/CN=Assaf Gottlieb
CA:	/C=IL/O=IUCC/CN=IUCC/Email=ca@mail.iucc.ac.il
CA URI:	http://iuccca.iucc.ac.il/pub/crl/cacrl.crl
Family Name:	Gottlieb
Given Name:	Assaf
Institute:	Tel Aviv University
Phone Number:	97236408337
Email:	assafgot@post.tau.ac.il
comment:	
	I have read and agree to the VO's Usage Rules
	I DO NOT agree to the VO's Usage Rules



List of VOs

VO	LHC Affiliation	VO	non-LHC Affiliation
<u>ALICE</u>	ALICE experiment	<u>BaBar</u>	BaBar experiment
ATLAS	ATLAS experiment	<u>D0</u>	D0 experiment
<u>CMS</u>	CMS experiment	<u>H1</u>	H1 experiment
DTEAM	Grid (LCG) Deployment Group	Zeus	Zeus experiment
LHCB	LHCb experiment	<u>ILC</u>	ILC Community
	Single Particle Tracking Code		EGEE Biomedical activity Earth Science Research
	enigle i andele indelang eede	ESR EGEOD	
		on DEm	
		PhenoG Phenom	Brid Particle Physics nenology

+ regional VOs (SEE – South East Europe)





- In order to use the grid a user must have
 - A valid certificate, given by the CA
 - Join a VO.
- Each action on the grid requires a valid Proxy, generated from your certificate.
- Long duration jobs can use MyProxy server for automatic generation of proxies.
- Instructions available at http://iag.iucc.ac.il/workshop-2006II/JoinGrid.htm