

### **Grids & E-Science**

Fotis Georgatos <gef@grnet.gr> Grid Technologies Trainer, GRNET

University of Athens, October 23<sup>rd</sup>-24<sup>th</sup>, 2006



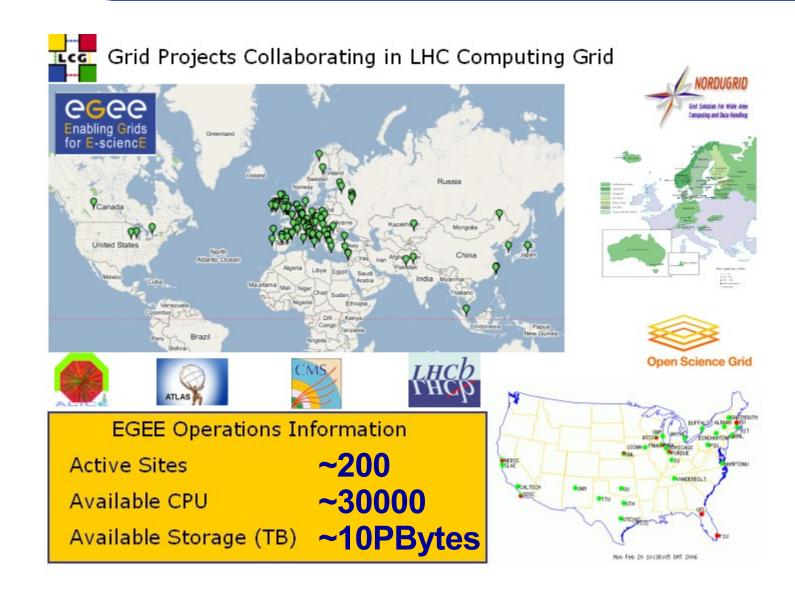


www.eu-egee.org



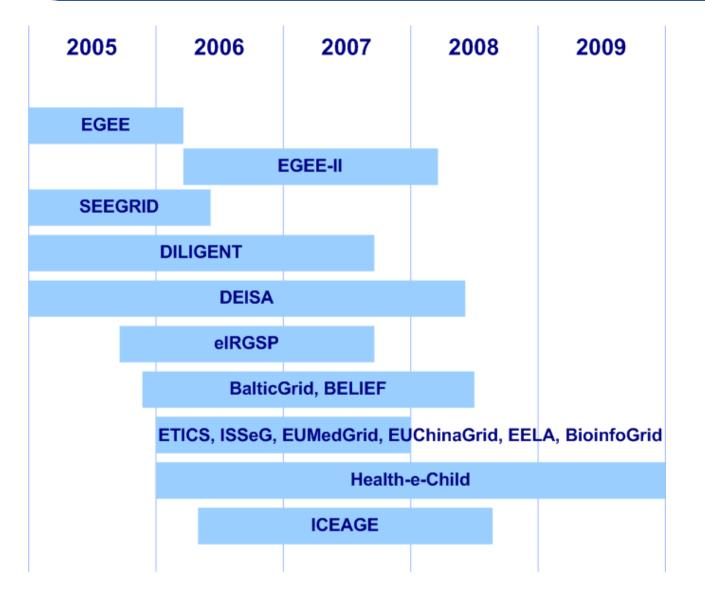
### **LCG/EGEE collaboration**

Enabling Grids for E-sciencE



### **CGCC** European Grid projects, a timeline

Enabling Grids for E-sciencE



# **Computationally Intensive Science**

Science is becoming increasingly digital and needs to deal with increasing amounts of data

#### Simulations get ever more detailed:

- Nanotechnology design of new materials from the molecular scale
- Modelling and predicting complex systems (weather forecasting, floods, earthquakes)
- Decoding the human genome

#### Experimental Science uses ever more sophisticated sensors to make precise measurements

- → Need high statistics
- → Huge amounts of data
- $\rightarrow$  Serves user communities around the world



### Initial Grid cases: HEP & Biomed

#### High-Energy Physics (HEP)

Requires computing infrastructure (LCG)

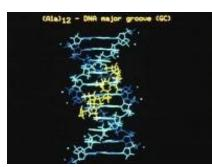
Enabling Grids for E-sciencE

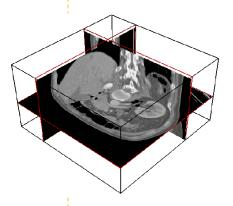
- Challenging:
  - thousands of processors world-wide
  - generating petabytes of data
  - 'chaotic' use of grid with individual user analysis (thousands of users interactively operating within experiment VOs)



#### Biomedical Applications

- Similar computing and data storage requirements
- Major additional challenge: security & privacy








### **HEP: LHC collaborations**

Enabling Grids for E-sciencE





### LHC: Big "Big Science"

Enabling Grids for E-sciencE

#### Over 6000 LHC Scientists world wide



Europe: 267 Institutes, 4603 Users Other: 208 Institutes, 1632 Users Want transparent and quick access (very rightly so). Interested more in physics results, than computing revolutions



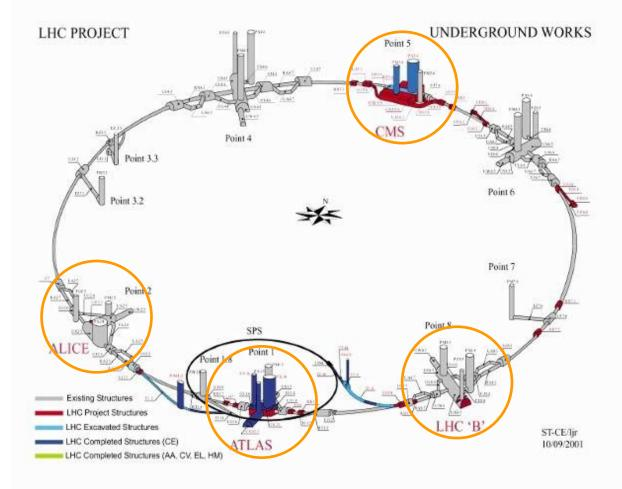
Enabling Grids for E-sciencE

#### Large Hadron Collider

- Four experiments:
  - ALICE

eeee)

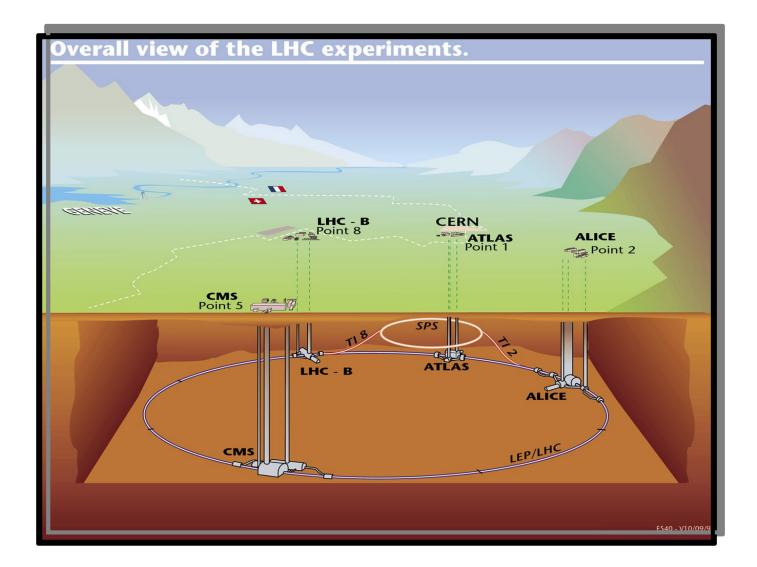
- ATLAS
- CMS
- LHCb
- 27 km tunnel
- Start-up in 2007





### The underground LHC facility

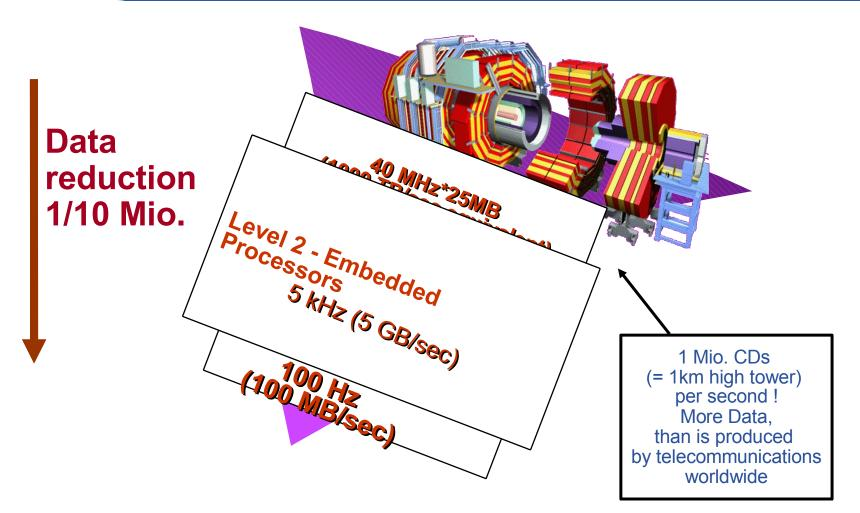
Enabling Grids for E-sciencE





#### LHC, the CMS detector

Enabling Grids for E-sciencE



#### 1 PB of data per year and experiment ... and 6000 physicist that want to access it !



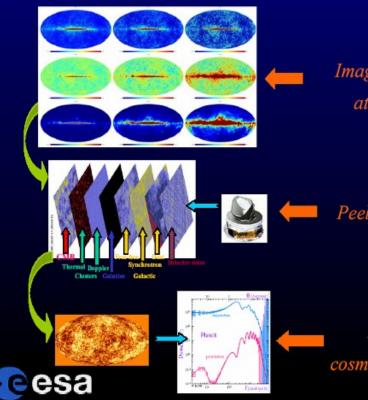
### **HEP case: Planck experiment**

Enabling Grids for E-sciencE

- On the Grid:
  > 12 time faster
  (only ~5% failures)
- Complex data structure
  - data handling important

#### The Grid as

- Collaboration tool
- common user-interface
- flexible environment
- new approach to data and S/W sharing



Imaging the sky emission at many frequencies

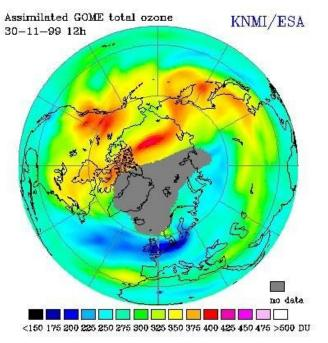
Peeling back the layers

Recovering the cosmological information

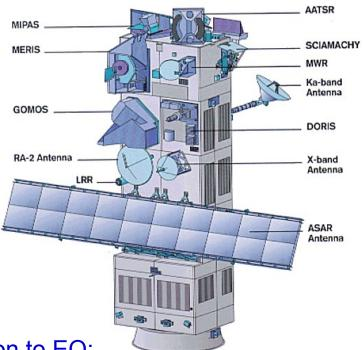
## **CGCC** Earth Observation: success cases

Enabling Grids for E-sciencE

#### ESA missions: 100's of Gbytes of data per day



Federico.Carminati, EU review presentation, 1 March 2002



Grid contribution to EO:

Enhance the ability to access high level products Allow reprocessing of large historical archives Improve Earth science complex applications (data fusion, data mining, modelling ...)

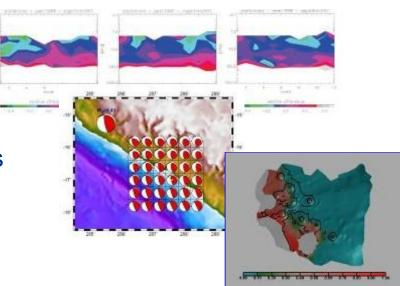



### Enabling Grids for E-science

- Earth Observations by Satellite
  - Ozone profiles
- Solid Earth Physics
  - Fast Determination of mechanisms of important earthquakes
- Hydrology
  - Management of water resources in Mediterranean area (SWIMED)

#### Geology

 Geocluster: R&D initiative of the Compagnie Générale de Géophysique





- A large variety of applications ported on EGEE which incites new users
- Interactive Collaboration of the teams around a project



Significant biological parameters

 two different molecular docking applications (Autodock & FlexX)

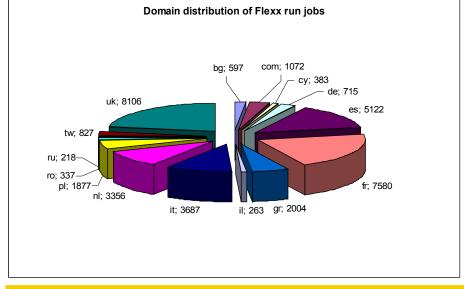
Enabling Grids for E-sciencE

- about one million virtual ligands selected
- target proteins from the parasite responsible for malaria
- Significant numbers

eeee

- Total of about 46 million ligands docked in 6 weeks
- 1TB of data produced
- Up 1000 computers in 15 countries used simultaneously corresponding to about 80 CPU years

Next case: SARS, H5N1 research on the grid!



WISDOM open day December 16th, 2005, Bonn (Germany)

Discuss Data Challenge results Prepare next steps towards a malaria Grid (EGEE-II, Embrace, Bioinfogrid) Information: http://wisdom.eu-egee.fr



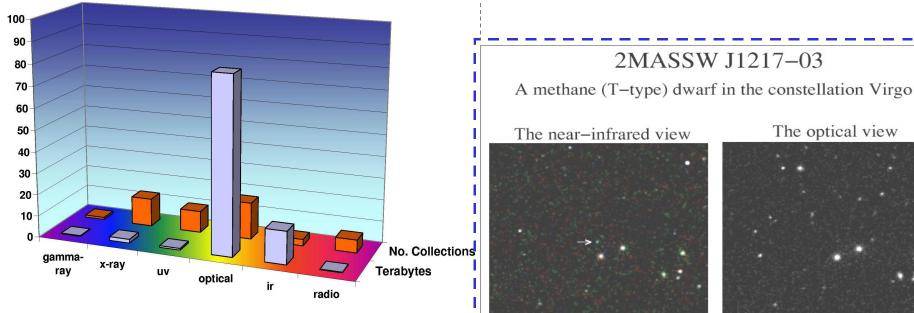
Enabling Grids for E-sciencE



Palomar Digitized Sky Survey

A.J.Burgasser (Caltech), J.D.Kirkpatrick (PAC/Caltech), M.E.Brown (Caltech), I.N.Reid (U.Penn), J.E.Gizis (U.Mass), C.C.Dahn & D.G.Monet (USNO, Flagstaff), C.A.Beichman (PL), J.Liebert (Arizona), R.M.Cutri (PAC/Caltech), M.F.Skrutskie (U.Mass)

The 2MASS Project is a collaboration between the University of Massach



### No. & sizes of data sets as of mid-2002, grouped by wavelength

12 waveband coverage of large areas of the sky Total about 200 TB data Doubling every 12 months Largest catalogues near 1B objects

Data and images courtesy Alex Szalay, John Hopkins University

2MASS Composite JHK, Atlas Image





#### **MAGIC telescope and VO**


Enabling Grids for E-sciencE

- Ground based Air Cerenkov Telescope 17 m diameter
- Physics Goals:
  - Origin of VHE Gamma rays
  - Active Galactic Nuclei
  - Supernova Remnants
  - Unidentified EGRET sources
  - Gamma Ray Burst
- MAGIC II will come 2007
- Grid added value
  - Enable "(e-)scientific" collaboration between partners
  - Enable the cooperation between different experiments
  - Enable the participation on Virtual Observatories














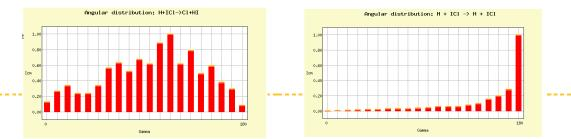
### **Computational Chemistry**

Enabling Grids for E-sciencE

#### The Grid Enabled Molecular Simulator (GEMS)

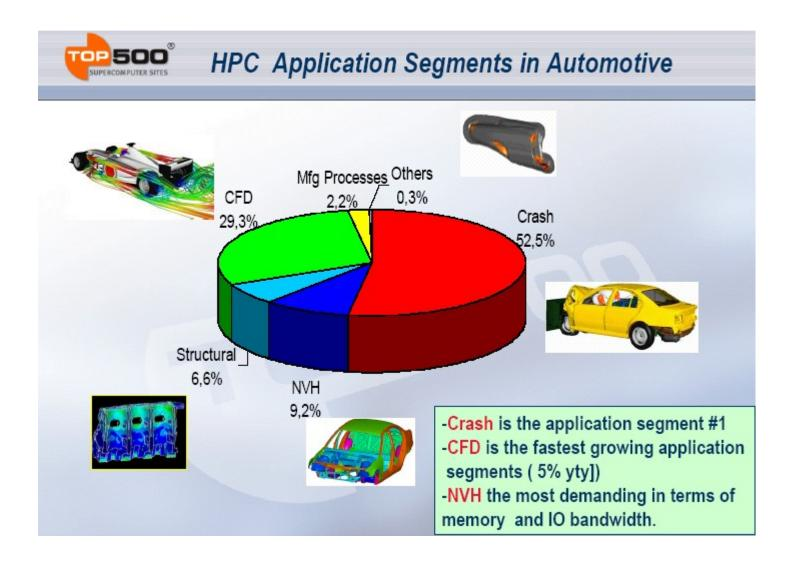
- Motivation:
  - Modern computer simulations of biomolecular systems produce an abundance of data, which could be reused several times by different researchers.
     data must be catalogued and searchable
- GEMS database and toolkit:
  - autonomous storage resources
  - metadata specification
  - automatic storage allocation and replication policies
  - interface for distributed computation











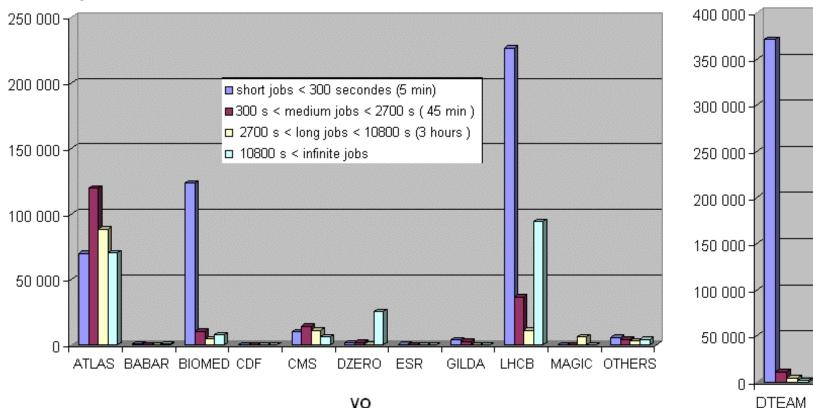


EGEE infrastructure usage

Enabling Grids for E-sciencE

#### Average job duration January 2005 – June 2005 for 10 major VOs

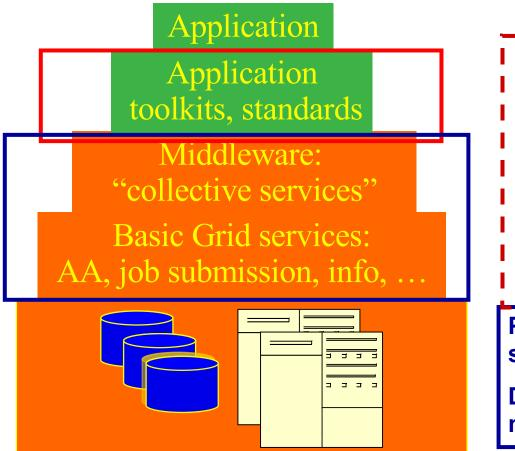
Number of jobs





### **Future: Empowering VOs**

Enabling Grids for E-sciencE



#### **VO-specific developments:**

- Portals
- Virtual Research
- Environments
- Semantics, ontologies
- Workflow
- Registries of VO services

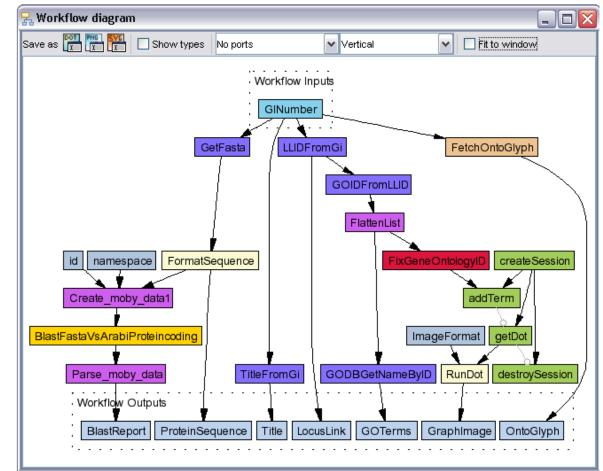
Production grids provide these services.

Develop above these to empower non-UNIX specialists!



### **Future: Workflow features**

- Enabling Grids for E-sciencE
- Taverna in MyGrid http://www.mygrid.org.uk/
- \* "allows the e-Scientist to describe and enact their experimental processes in a structured, repeatable and verifiable way"
- **GUI**
- Workflow language
- Enactment engine





### **National Grid initiatives**

Enabling Grids for E-sciencE





- Enabling Grids for E-science
- We live in a time where the computing infrastructure makes distributed computation more attractive than centralised computation – at least for some applications
- Many scientific disciplines, application areas and organisation types create a demand for a global computing infrastructure
- Grid Computing has gained a lot of momentum, its meaning has started to change
- As explained, this gain in momentum stems from the drastically increased hardware capabilities and new application types
- The theoretical groundwork for a distributed computing infrastructure has been available since long time – distributed computing and Grid computing is not really a new phenomenon (only the name is new, plus a couple of facilities)
- The challenge in building this infrastructure lies in the large scale and in the need for standardisation and bridge building

If "The Grid" vision leads us here...

... then where are we now?



**Q & A** 

Enabling Grids for E-sciencE

