# Creating a New Electronic Journal: e-JEMED

Murat Yıldızoğlu

2nd Workshop on Electronic Publishing, CERN, Geneva,

March 31, 2000

#### 1 Motivation

The Electronic Journal of Evolutionary Modeling and Economic Dynamics (*e-JEMED*) has been created

- to foster the diffusion of knowledge in a very active domain;
- to guarantee the diffusion of the relevant information (including computer code and working software), without any physical constraints (page-volume);
- to orient this diffusion in accordance with the "open science" paradigm.
- to increase the publication speed of accepted articles (to eliminate these two years "forthcoming" periods);

International (European) editorial board.

## 2 Tools

Submission and evaluation over the WWW:

- Apache web server with *mod\_PHP*;
- Ad hoc PHP programs;
- MySQL database engine.

### 3 How does it work?

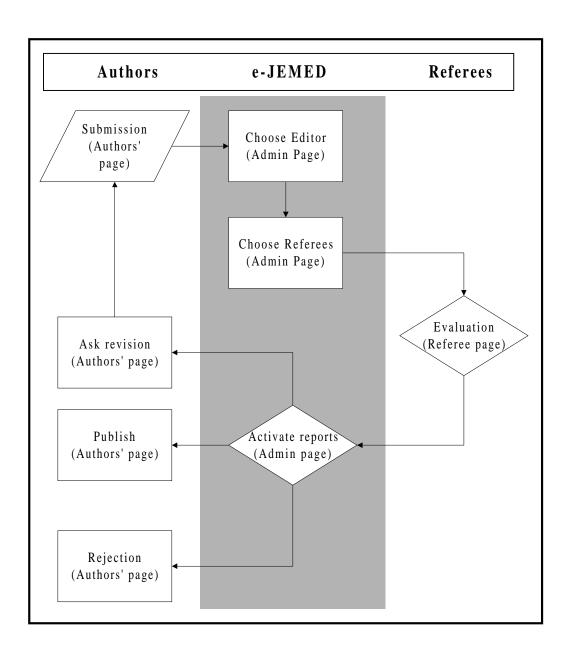


Figure 1: Publication cycle of e-JEMED

## 4 First steps

e-JEMED is on-line since September 15, 1999

10 articles has already been submitted:

- 2 has been refused;
- 8 are in the evaluation process.

## 5 Support

Actual budget: 0 Euro + many hours of hand- crafting.

Mid/Long term necessary budget: 20 000 Euros covering a period of three years.

(2) Title of the article:		
(3) Name(s) of the author(s):		
(4) Institution(s):		
(5) e-mail address:		
(6) Keywords:		
(7) JEL codes:		
Extended abstract		
(8) Aims of the article:		
<	_	
Firs paragraph		
(7 p>		
<		
Second paragraph		
	▼	
(9) Methods of the research:		
Dans.		
Firs paragraph	Î	

Figure 2: Authors' page I: first submission

+

5

Second stage: Uploading the anonymous article				
Upload form				
Please chose the corresponding file. The name of this file must be: (your submission number). (extension) (doc, pdf, tex, zip).				
(1) Sub. number:				
(2) e-mail:				
(3) File path:	Parcourir			
(4) This is the Please choose of this article.				
(5) Upload	Reset			
Third stage: Checking the status of the submission				
Status form				
You can check the advancement of your submission from this page, using the <b>e-mail address</b> you have given during the submission and the <b>submission number</b> provided by e-JEMED.				
(1) Sub. number:				
(2) e-mail:				
(3) Check status	Reset			

Figure 3: Authors' page II: upload and status check



Figure 4: Administration page I: main menu

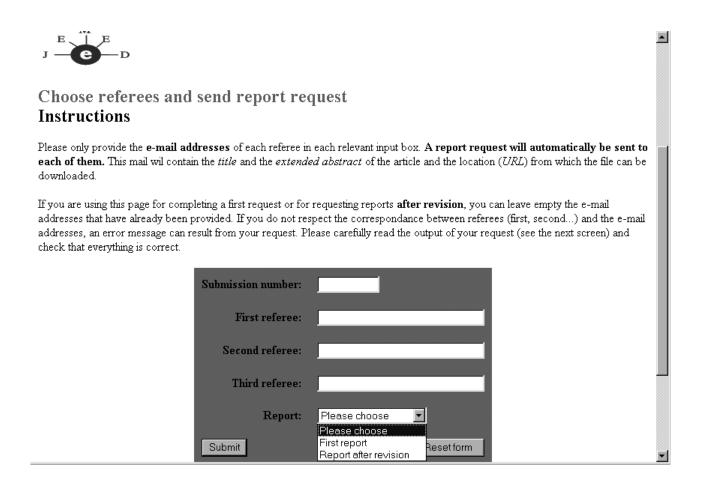


Figure 5: Administration page II: chosing referees

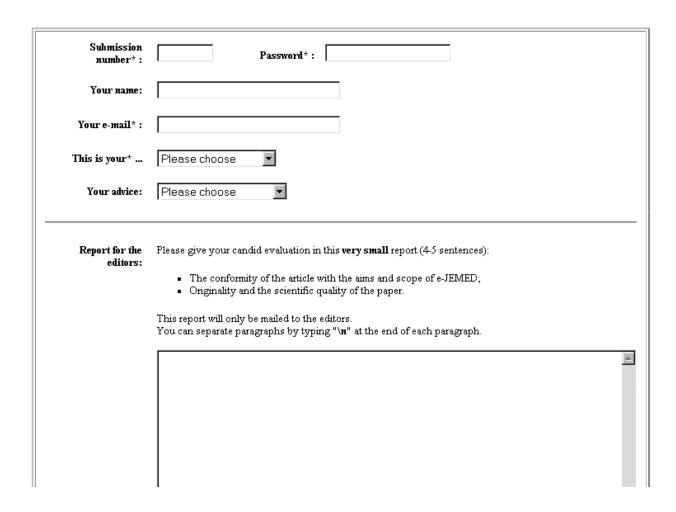


Figure 6: Referees' page

9